Hip & Knee Replacement Outcomes



PROMs report for:

Jonathan Campion

Comprising primary hips and knees with pre-op and 6 month post-op PROMs data:

Procedures From:

23/03/2009

To:

23/12/2020

Produced on:

18/07/2021

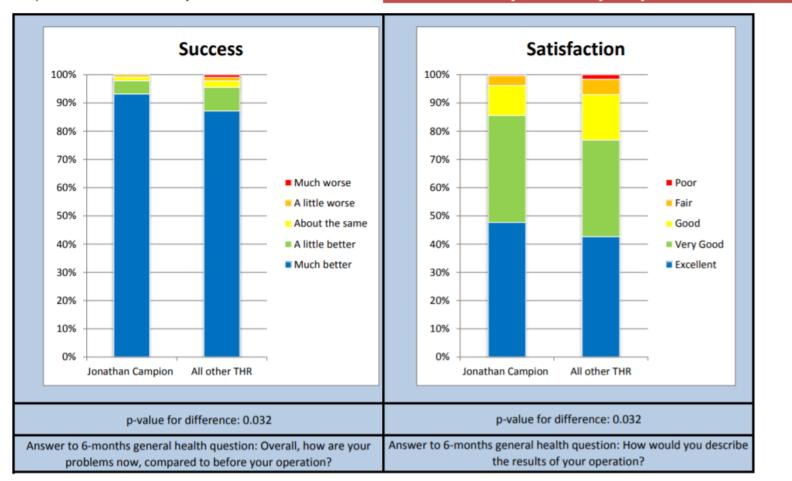
Jon Campion Patient Outcome Scores after Hip Replacement (compared to all other Hip Replacements on the National registry)

PROMs Report for:

Responses are not case-mix adjusted

Jonathan Campion

Primary Total Hip Replacement



Jon Campion Patient Outcome Scores after Knee Replacement (compared to all other Knee Replacements on the National registry)

PROMs Report for:

Responses are not case-mix adjusted

Jonathan Campion

Primary Bicondylar Knee Replacement



Jon Campion Patient Hip Replacement Outcome Scores – Compared to other Surgeons on the National Registry

PROMs Report for:

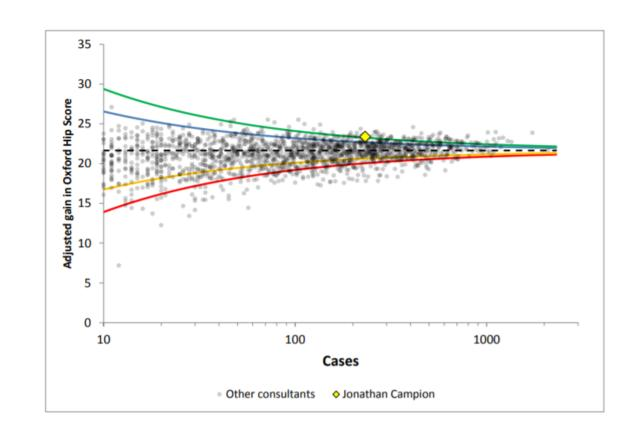
Jonathan Campion

Primary Total Hip Replacement

Oxford Hip Score

Red Line Lower 99.8% Yellow Line Lower 95%

Central Line --- Benchmark Value Blue Line Upper 95% Green Line Upper 99.8%



Jon Campion Patient Knee Replacement Outcome Scores – Compared to other Surgeons on the National Registry

PROMs Report for:

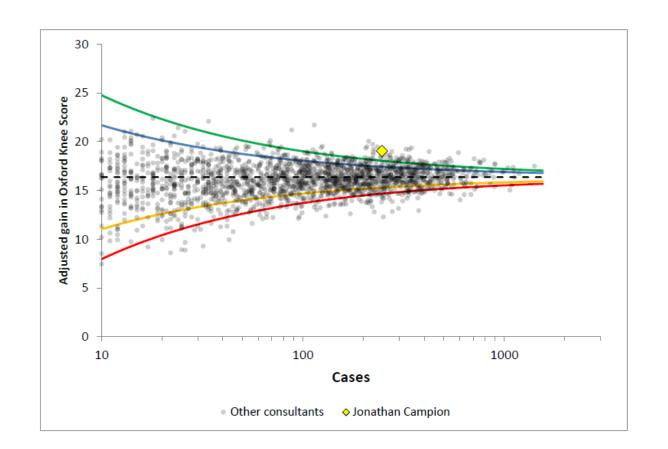
Jonathan Campion

Primary Bicondylar Knee Replacement

Oxford Knee Score

Red Line Lower 99.8% Yellow Line Lower 95%

Central Line --- Benchmark Value Blue Line Upper 95% Green Line Upper 99.8%



Jon Campion Patient Knee Replacement Outcome Scores – Compared to other Surgeons on the National Registry

PROMs Report for:

Jonathan Campion

Primary Unicondylar Knee Replacement

Oxford Knee Score

Red Line Lower 99.8% Yellow Line Lower 95%

Central Line --- Benchmark Value Blue Line Upper 95% Green Line Upper 99.8%

